WEEK NO. 4
CPRPPD

C I T Y O F P O R T L A N D

02/11/2013

P O L I C E B U R E A U

REPORTED PART 1 CRIMES IN PORTLAND
FOR THE WEEK OF 01-20-2013 THRU 01-26-2013

PT 1 CRIME	PREVIOUS WEEK 01-13-13 01-19-13	CURRENT WEEK 01-20-13 01-26-13	CURRENT YTD DAILY AVG	LAST YTD DAILY AVG	CURRENT YTD TOTAL	LAST YTD TOTAL	# CHG YTD
MURDER	0	0	0.00	0.08	0	2	-2
RAPE	4	2	0.50	0.77	13	20	-7
ROBBERY	5	15	2.08	3.04	54	79	-25
AGGR ASLT	26	18	3.96	4.50	103	117	-14
BURGLARY							
RESIDENT	41	46	6.77	7.73	176	201	-25
NON-RESDN	31	24	4.23	4.62	110	120	-10
LARCENY							
SHOPLIFT	70	89	11.15	10.46	290	272	+18
FROM AUTO	154	172	24.15	34.54	628	898	-270
OTHER LAR	159	132	20.96	22.12	545	575	-30
AUTO THFT	62	72	8.92	11.65	232	303	-71
ARSON	1	1	0.15	0.81	4	21	-17
TOTAL	553	571	82.88	100.31	2155	2608	-453

INFORMATION SOURCE: PPDS CRIME DATA FILE. REPORT USES 'REPORTED DATE' FOR TIME PLACEMENT OF CRIME.

PORTLAND POLICE BUREAU
STRATEGIC SERVICES DIVISION
1111 SW 2ND AVE., RM 1552
PORTLAND OR 97204-3232

YEAR-TO-DATE STATISTICS ARE UPDATED TO INCLUDE THOSE CRIMES WHICH WERE REPORTED SINCE 1/1/13 (OR 1/1/12) BUT WERE NOT PROCESSED UNTIL AFTER THE WEEKLY STATISTICS WERE OBTAINED.

YEAR-TO-DATE DAILY AVERAGE IS THE YTD TOTAL DIVIDED BY THE NUMBER OF DAYS FROM THE BEGINNING OF THE YEAR THRU THE END OF THE CURRENT WEEK.

'% CHANGE' IS COMPUTED BY THE FORMULA:
(CURRENT YTD TOTAL - LAST YTD TOTAL) / LAST YTD TOTAL X 100

NOTE: YTD Totals and Daily Averages use a January 1 start date. % Change numbers are not included because the number of days to compare for the two years is low.

Portland Police Bureau: Citywide Week 04 Reported Statistics

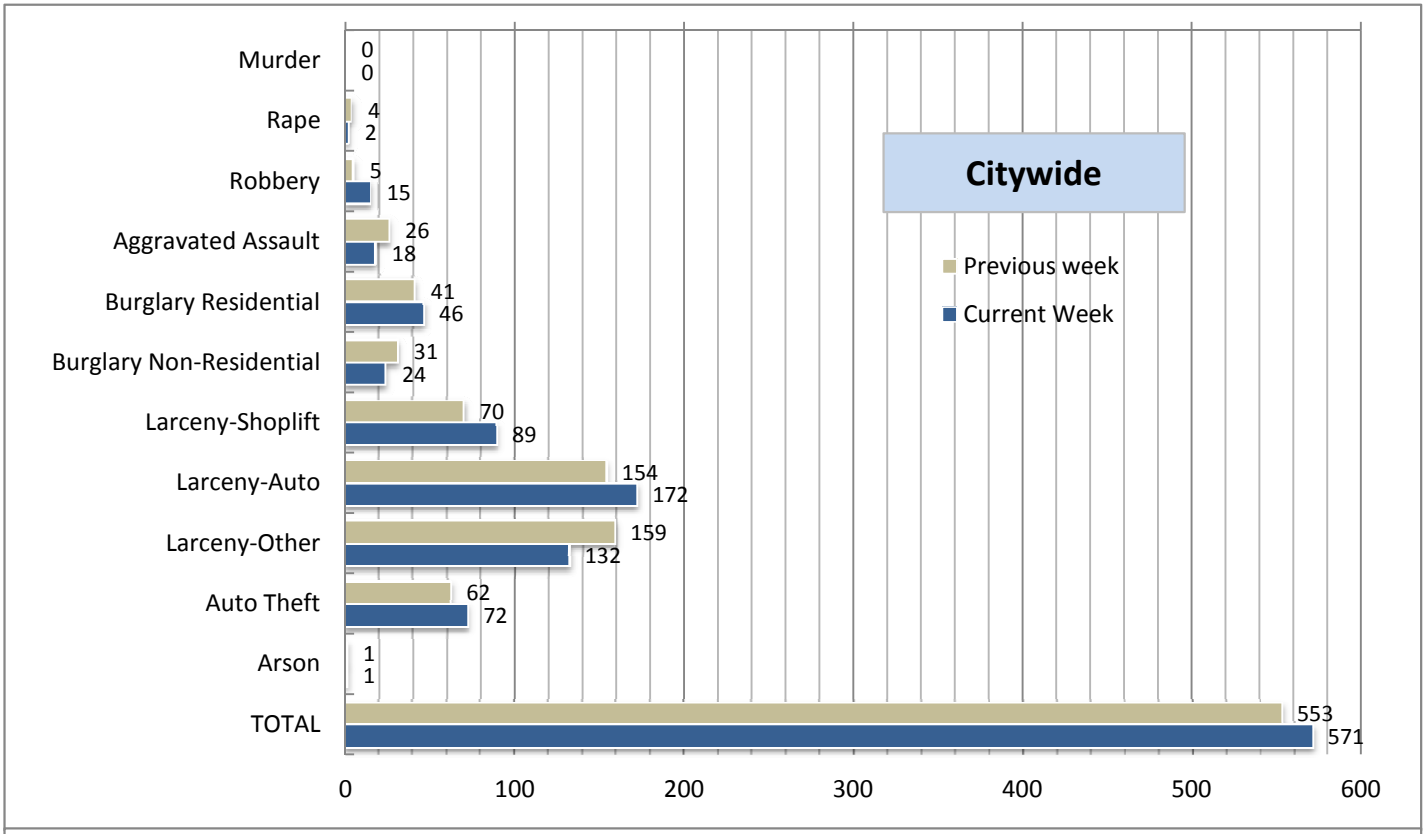

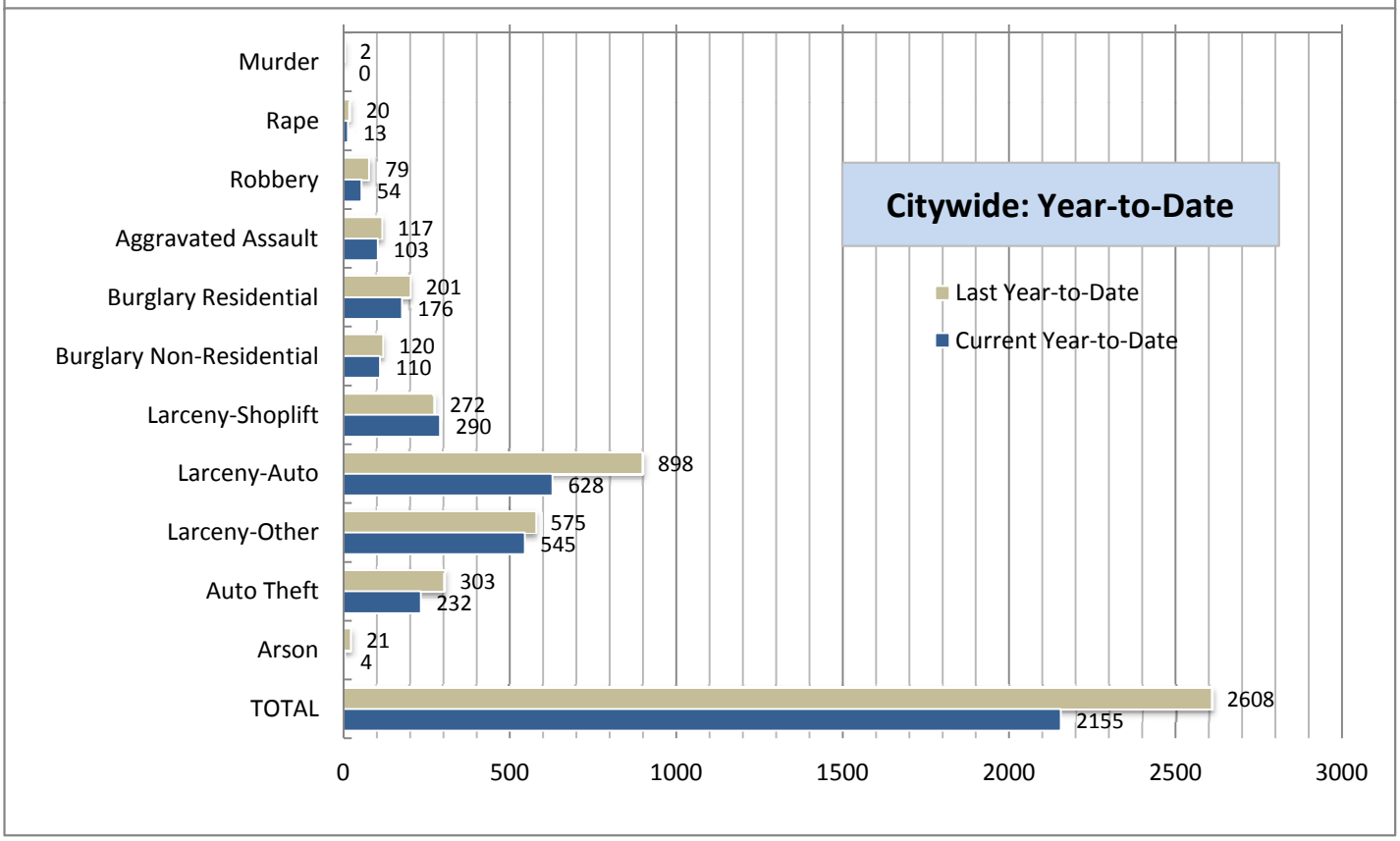

Previous Week: 01-13-13 to 01-19-13
Current Week: 01-20-13 to 01-26-13
Year-to-Date: January 1 to January 26

WEEK NO. 4
CPRPPD

C I T Y O F P O R T L A N D

02/11/2013

P O L I C E B U R E A U

REPORTED PART 1 CRIMES IN CENTRAL PRECINCT
FOR THE WEEK OF 01-20-2013 THRU 01-26-2013

PT 1 CRIME	PREVIOUS WEEK 01-13-13 01-19-13	CURRENT WEEK 01-20-13 01-26-13	CURRENT YTD DAILY AVG	LAST YTD DAILY AVG	CURRENT YTD TOTAL	LAST YTD TOTAL	# CHG YTD
HOMICIDE	0	0	0.00	0.04	0	1	-1
RAPE	0	0	0.04	0.08	1	2	-1
ROBBERY	1	2	0.35	0.77	9	20	-11
AGGR ASLT	9	4	0.88	1.15	23	30	-7
BURGLARY							
RESIDENT	12	11	1.38	2.08	36	54	-18
NON-RESDN	12	8	1.46	1.35	38	35	+3
LARCENY							
SHOPLIFT	15	21	2.62	2.81	68	73	-5
FROM AUTO	73	78	10.12	14.15	263	368	-105
OTHER LAR	61	40	7.12	8.96	185	233	-48
AUTO THFT	22	12	2.19	1.73	57	45	+12
ARSON	1	0	0.04	0.35	1	9	-8
TOTAL	206	176	26.19	33.46	681	870	-189

INFORMATION SOURCE: PPDS CRIME DATA FILE. REPORT USES 'REPORTED DATE' FOR TIME PLACEMENT OF CRIME. CASES ARE INCLUDED IF THE LOCATION OF OCCURRENCE IS IN CENTRAL PRECINCT.

YEAR-TO-DATE STATISTICS ARE UPDATED TO INCLUDE THOSE CRIMES WHICH WERE REPORTED SINCE 1/1/13 (OR 1/1/12) BUT WERE NOT PROCESSED UNTIL AFTER THE WEEKLY STATISTICS WERE OBTAINED.

YEAR-TO-DATE DAILY AVERAGE IS THE YTD TOTAL DIVIDED BY THE NUMBER OF DAYS FROM THE BEGINNING OF THE YEAR THRU THE END OF THE CURRENT WEEK.

TOTALS FOR ALL 3 PRECINCTS MAY DIFFER FROM CITY-WIDE TOTALS DUE TO SOME OFFENSES HAVING AN UNKNOWN LOCATION.

'% CHANGE' IS COMPUTED BY THE FORMULA:
(CURRENT YTD TOTAL - LAST YTD TOTAL) / LAST YTD TOTAL X 100

Portland Police Bureau : Central Precinct Week 04 Reported Statistics

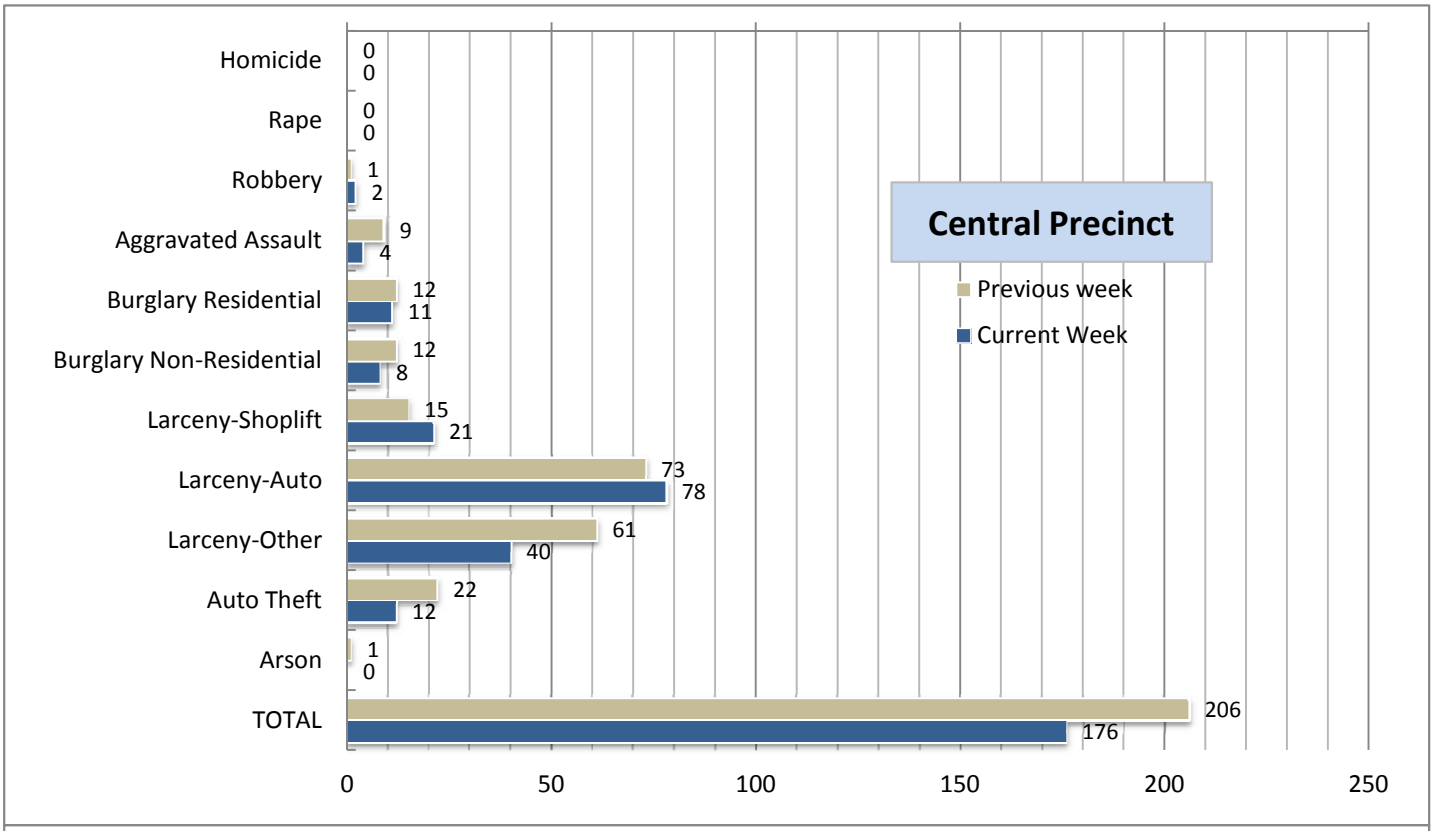

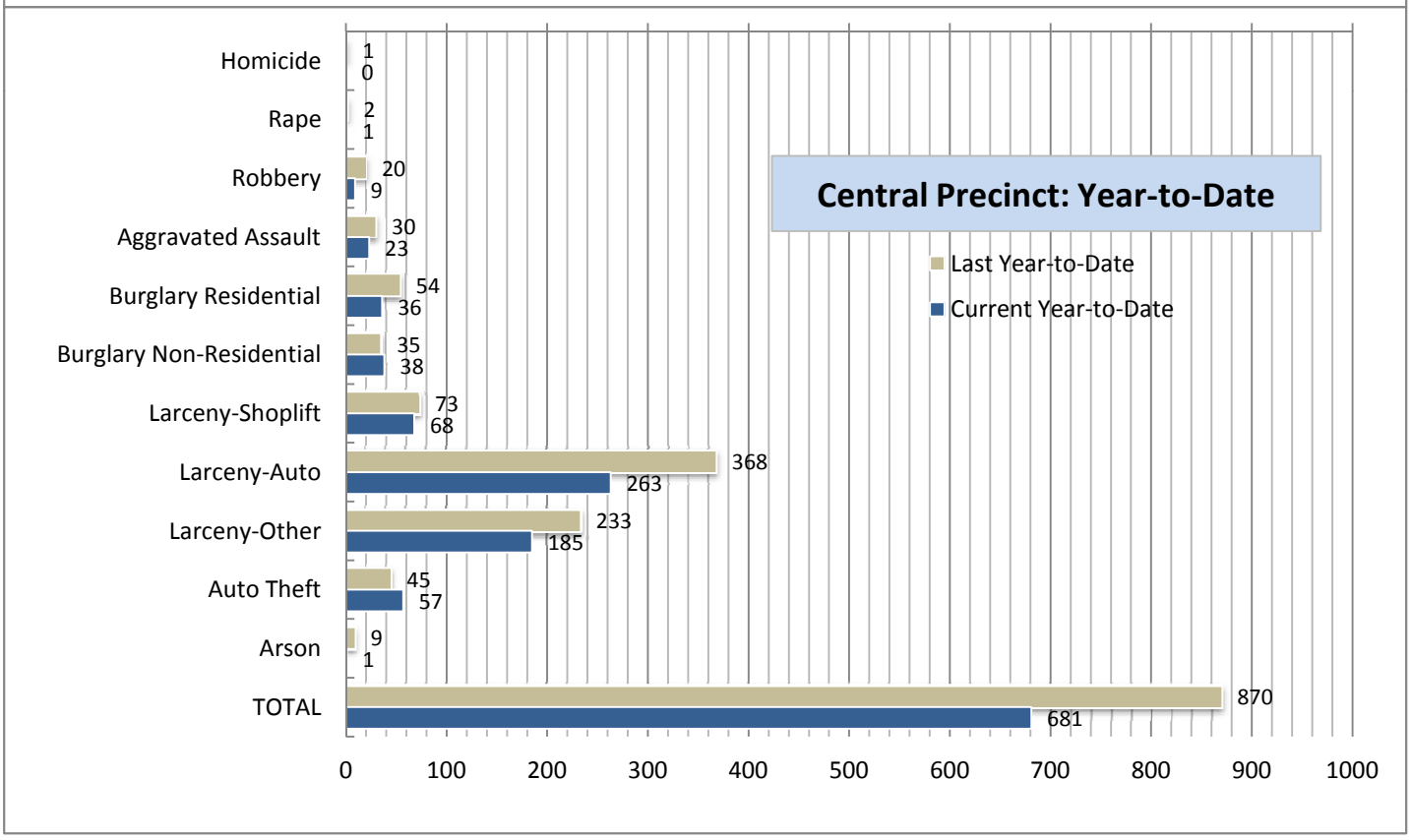

Previous Week: 01-13-13 to 01-19-13
Current Week: 01-20-13 to 01-26-13
Year-to-Date: January 1 to January 26

WEEK NO. 4
CPRPPD

C I T Y O F P O R T L A N D

02/11/2013

P O L I C E B U R E A U

REPORTED PART 1 CRIMES IN EAST PRECINCT
FOR THE WEEK OF 01-20-2013 THRU 01-26-2013

PT 1 CRIME	PREVIOUS WEEK 01-13-13 01-19-13	CURRENT WEEK 01-20-13 01-26-13	CURRENT YTD DAILY AVG	LAST YTD DAILY AVG	CURRENT YTD TOTAL	LAST YTD TOTAL	# CHG YTD
HOMICIDE	0	0	0.00	0.04	0	1	-1
RAPE	2	1	0.31	0.31	8	8	+0
ROBBERY	2	7	0.88	1.31	23	34	-11
AGGR ASLT	9	12	1.92	2.23	50	58	-8
BURGLARY							
RESIDENT	23	17	3.23	3.96	84	103	-19
NON-RESDN	4	9	0.96	1.54	25	40	-15
LARCENY							
SHOPLIFT	33	41	5.04	4.54	131	118	+13
FROM AUTO	27	47	6.04	8.15	157	212	-55
OTHER LAR	48	44	6.00	6.15	156	160	-4
AUTO THFT	20	27	3.23	5.08	84	132	-48
ARSON	0	1	0.08	0.23	2	6	-4
TOTAL	168	206	27.69	33.54	720	872	-152

INFORMATION SOURCE: PPDS CRIME DATA FILE. REPORT USES 'REPORTED DATE' FOR TIME PLACEMENT OF CRIME. CASES ARE INCLUDED IF THE LOCATION OF OCCURRENCE IS IN EAST PRECINCT.

YEAR-TO-DATE STATISTICS ARE UPDATED TO INCLUDE THOSE CRIMES WHICH WERE REPORTED SINCE 1/1/13 (OR 1/1/12) BUT WERE NOT PROCESSED UNTIL AFTER THE WEEKLY STATISTICS WERE OBTAINED.

YEAR-TO-DATE DAILY AVERAGE IS THE YTD TOTAL DIVIDED BY THE NUMBER OF DAYS FROM THE BEGINNING OF THE YEAR THRU THE END OF THE CURRENT WEEK.

TOTALS FOR ALL 3 PRECINCTS MAY DIFFER FROM CITY-WIDE TOTALS DUE TO SOME OFFENSES HAVING AN UNKNOWN LOCATION.

'% CHANGE' IS COMPUTED BY THE FORMULA:
(CURRENT YTD TOTAL - LAST YTD TOTAL) / LAST YTD TOTAL X 100

Portland Police Bureau : East Precinct Week 04 Reported Statistics

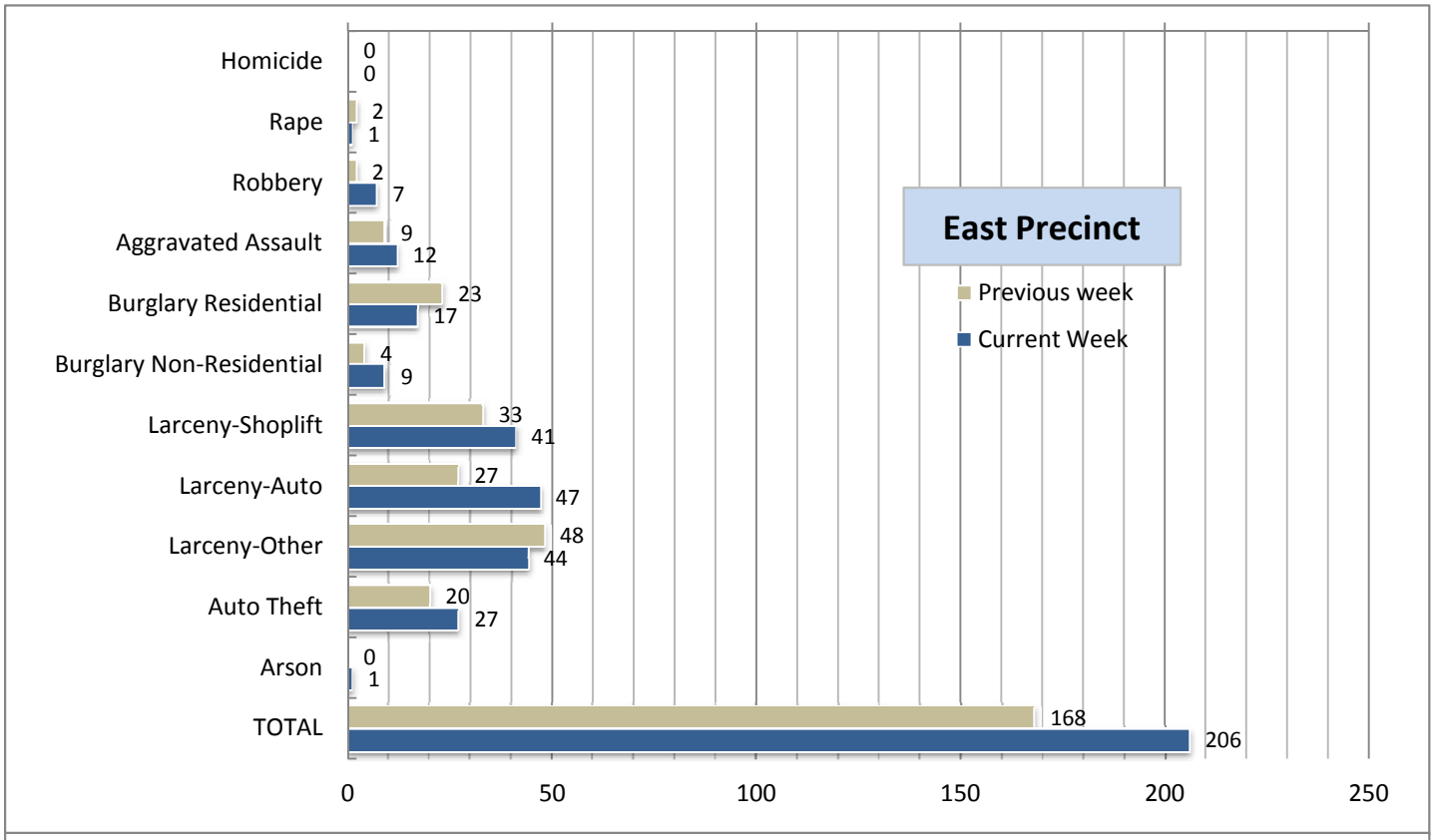

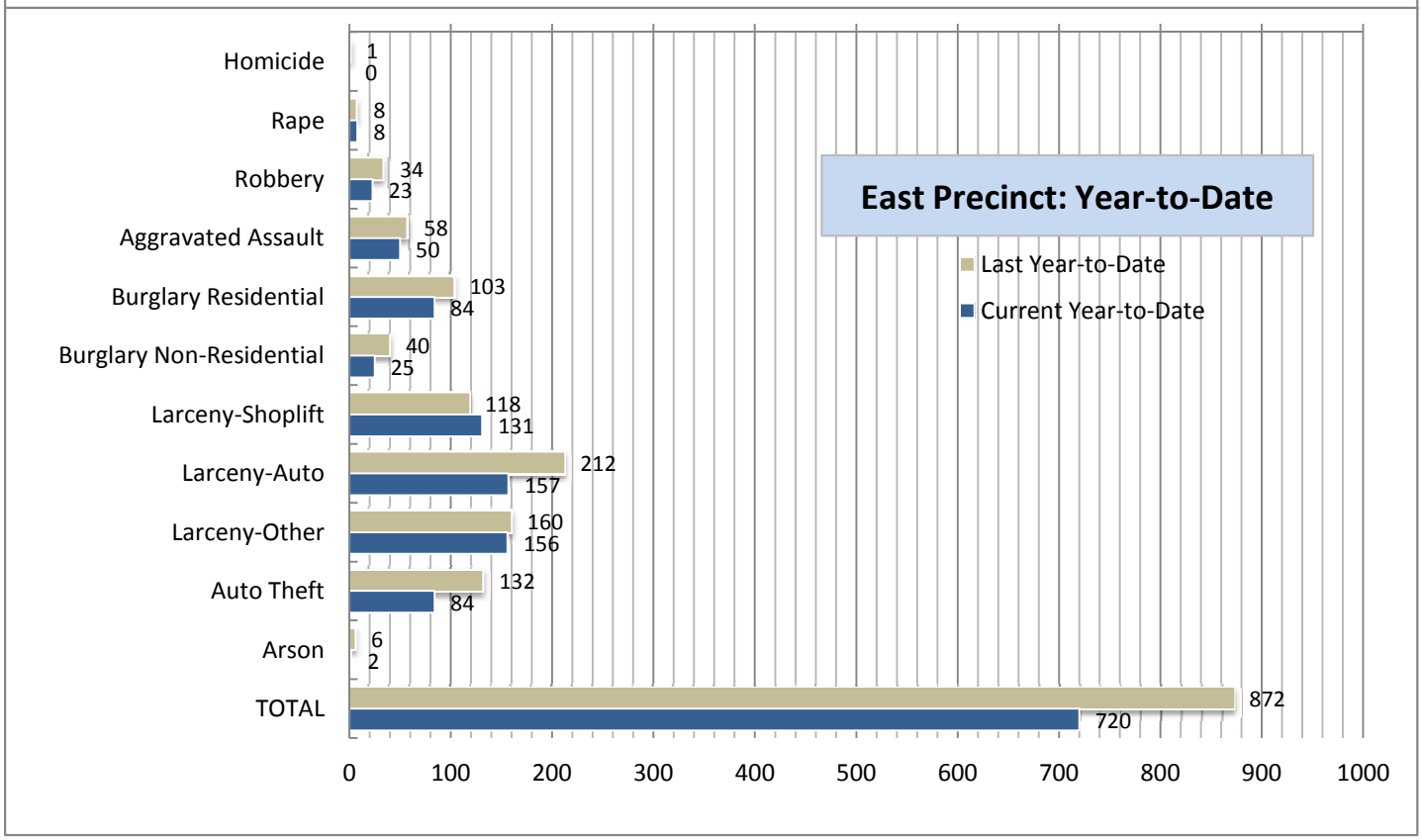

Previous Week: 01-13-13 to 01-19-13
Current Week: 01-20-13 to 01-26-13
Year-to-Date: January 1 to January 26

WEEK NO. 4
CPRPPD

C I T Y O F P O R T L A N D

02/11/2013

P O L I C E B U R E A U

REPORTED PART 1 CRIMES IN NORTH PRECINCT
FOR THE WEEK OF 01-20-2013 THRU 01-26-2013

PT 1 CRIME	PREVIOUS WEEK 01-13-13 01-19-13	CURRENT WEEK 01-20-13 01-26-13	CURRENT YTD DAILY AVG	LAST YTD DAILY AVG	CURRENT YTD TOTAL	LAST YTD TOTAL	# CHG YTD
HOMICIDE	0	0	0.00	0.00	0	0	+0
RAPE	1	0	0.04	0.19	1	5	-4
ROBBERY	2	5	0.81	0.96	21	25	-4
AGGR ASLT	7	1	1.04	1.00	27	26	+1
BURGLARY							
RESIDENT	6	18	2.08	1.65	54	43	+11
NON-RESDN	15	7	1.81	1.73	47	45	+2
LARCENY							
SHOPLIFT	22	27	3.50	3.12	91	81	+10
FROM AUTO	47	45	7.27	11.27	189	293	-104
OTHER LAR	46	42	7.04	6.50	183	169	+14
AUTO THFT	20	33	3.50	4.77	91	124	-33
ARSON	0	0	0.04	0.23	1	6	-5
TOTAL	166	178	27.12	31.42	705	817	-112

INFORMATION SOURCE: PPDS CRIME DATA FILE. REPORT USES 'REPORTED DATE' FOR TIME PLACEMENT OF CRIME. CASES ARE INCLUDED IF THE LOCATION OF OCCURRENCE IS IN NORTH PRECINCT.

YEAR-TO-DATE STATISTICS ARE UPDATED TO INCLUDE THOSE CRIMES WHICH WERE REPORTED SINCE 1/1/13 (OR 1/1/12) BUT WERE NOT PROCESSED UNTIL AFTER THE WEEKLY STATISTICS WERE OBTAINED.

YEAR-TO-DATE DAILY AVERAGE IS THE YTD TOTAL DIVIDED BY THE NUMBER OF DAYS FROM THE BEGINNING OF THE YEAR THRU THE END OF THE CURRENT WEEK.

TOTALS FOR ALL 3 PRECINCTS MAY DIFFER FROM CITY-WIDE TOTALS DUE TO SOME OFFENSES HAVING AN UNKNOWN LOCATION.

'% CHANGE' IS COMPUTED BY THE FORMULA:
(CURRENT YTD TOTAL - LAST YTD TOTAL) / LAST YTD TOTAL X 100

Portland Police Bureau : North Precinct Week 04 Reported Statistics

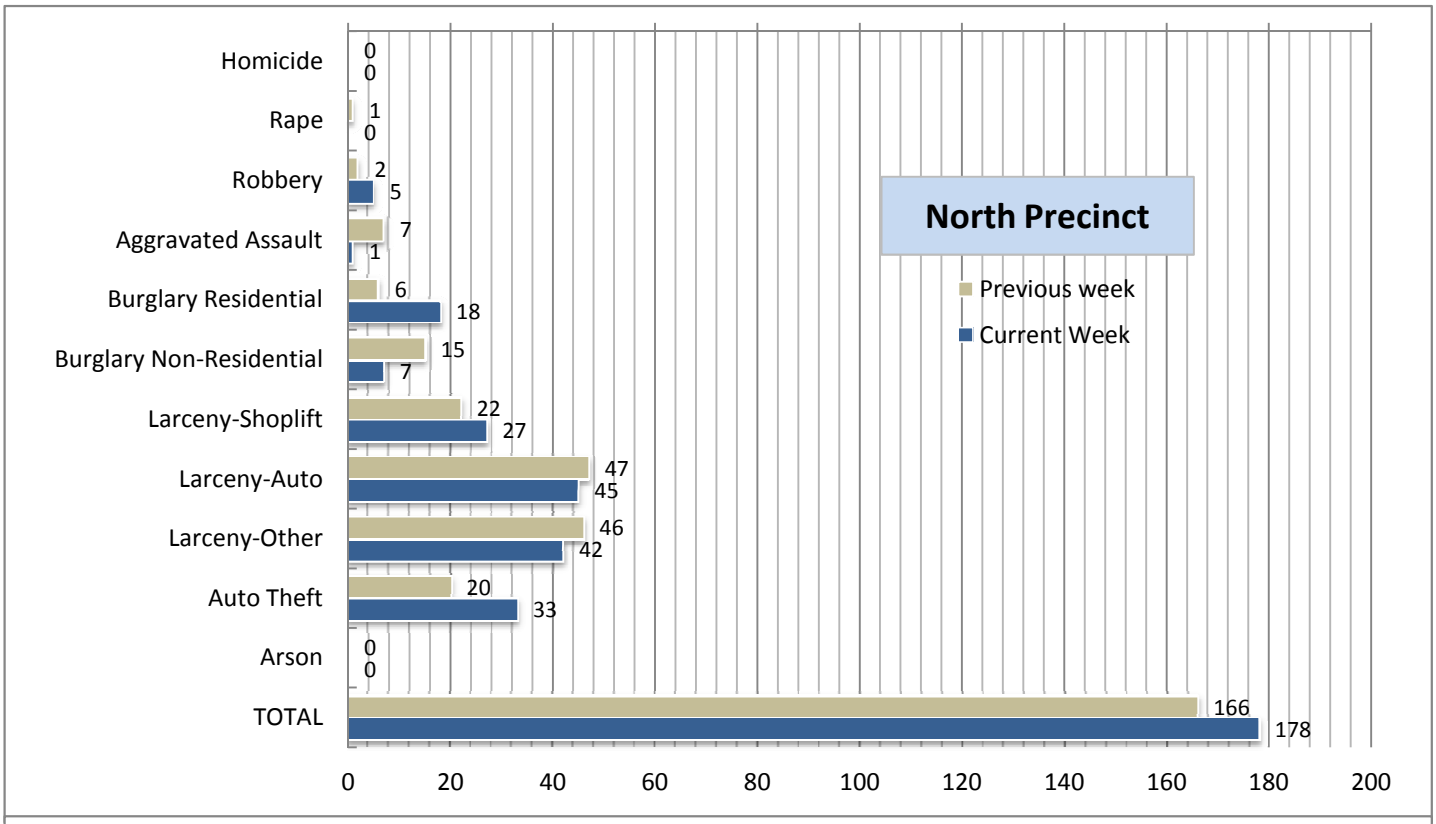

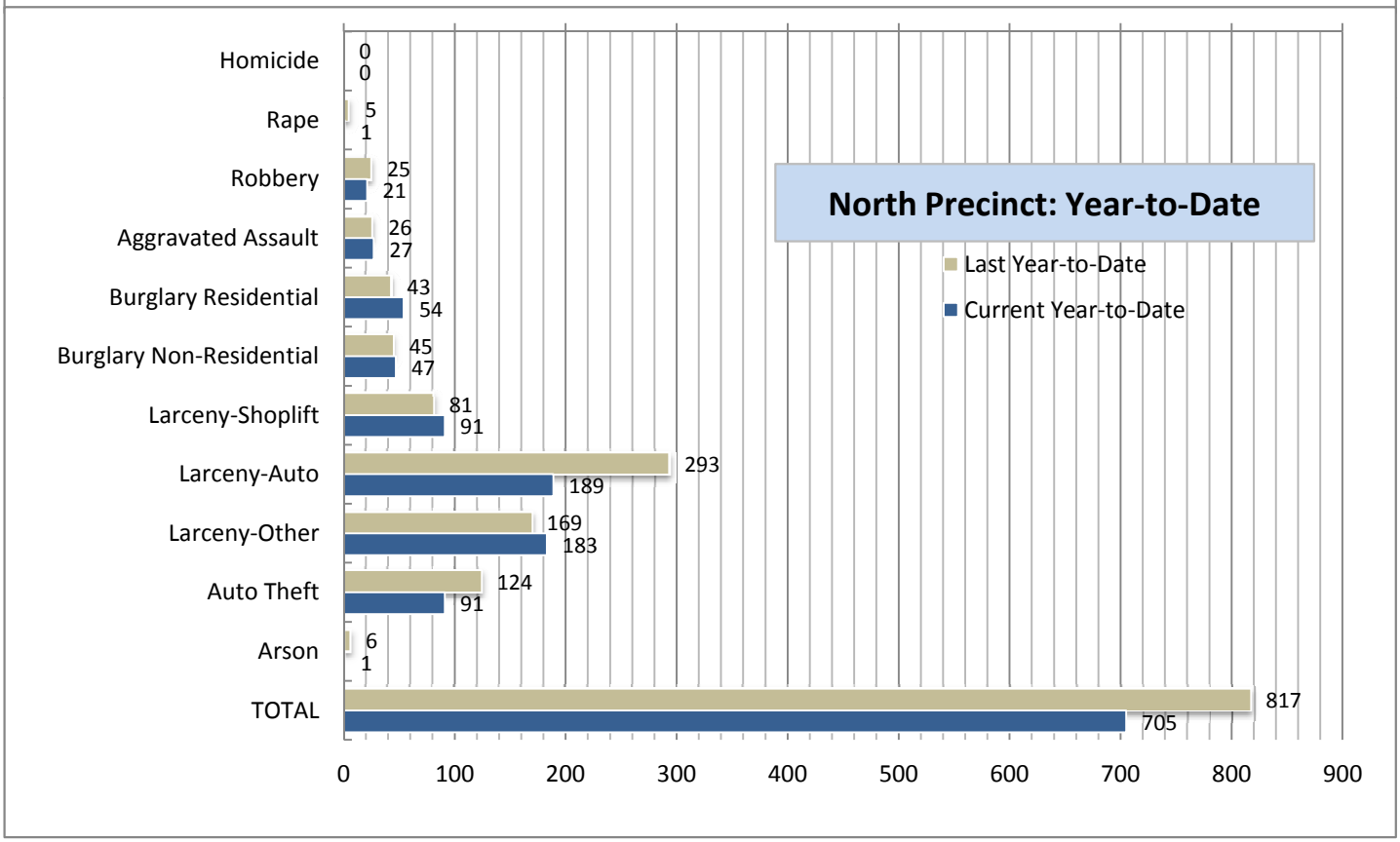

Previous Week: 01-13-13 to 01-19-13
Current Week: 01-20-13 to 01-26-13
Year-to-Date: January 1 to January 26